

### **GLASSWASHER P-35**

To wash 30 baskets/hour. 350x350mm racks. Max. loading height: 220mm.



- ✓ Designed for quick and easy maintenance.
- √ 100% tested.

### **INCLUDES**

- √ Rinse aid pump.
- √ 1 open basket.
- √ 1 mixed basket.
- √ 1 small cutlery basket.

### **A**CCESSORIES

- Stands for glass- and dishwashers
- Dosing equipments
- Manual water softeners
- Automatic water softeners
- ☐ 350X350 mm. baskets
- ☐ Inserts, supplements & similar
- High Feet Kit
- □ Reverse Osmosis device OS-140P

# SALES DESCRIPTION

Capacity by basket: 16 glasses of Ø8cm. each. Hourly output: 30 baskets or 480 glasses.

- ✓ GUARANTEED DISINFECTION in compliance with DIN 10534 Norm.
- ✓ User-friendly.
- ✓ Optimal washing results.
- √ Sturdy and reliable.
- ✓ Stainless Steel, sturdy and resistant washing arms that do not get damaged.
- 1.5 kW tank element: optimal recovery time.
- ✓ Catering grade stainless steel construction.
- Double skinned door equipped with magnetic micro-switch and high-efficiency seal, ensuring thermal and acoustic insulation.
- ✓ User-friendly electro-mechanical control panel.
- √ 1 wash cycle.
- Highly efficient stainless steel dispersers ensure optimum water distribution for enhanced washing results.
- ✓ Double filter system provides effective wash pump protection.
- √ Independent rinse boiler.
- Easily removable dispersers and filters for cleaning and maintenance. No tools needed.







Polígono Basarte, 1. 20720 Azkoitia, Spain phone +34 943 15 72 36 sales@sammic.com



Project	Date
Item	Qty

Approved

# WARE WASHING

# sammic

# **GLASSWASHER P-35**

To wash 30 baskets/hour. 350x350mm racks. Max. loading height: 220mm.

## **SPECIFICATIONS**

Basket dimensions: 350 mm x 350 mm Maximum glass height: 220 mm

Cycle duration: 120 "
Production baskets/hour: 30
Boiler capacity: 3.2 I

Wash tank capacity: 12.7 | Water consumption/cycle: 2.3 |

### Loading

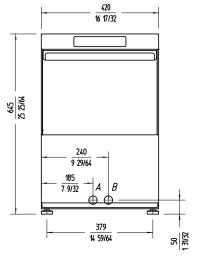
- ✓ Pump: 75 W / 0.1 Hp
- √ Tank: 2075 W
- ✓ Boiler: 2000 W
- √ Total loading: 2075 W

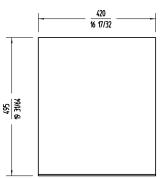
### External dimensions (WxDxH)

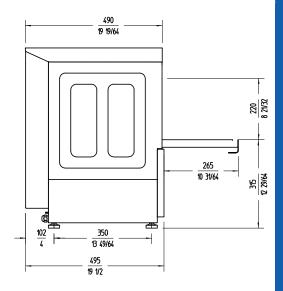
- √ Width:420 mm
- ✓ Depth: 495 mm
- ✓ Height: 645 mm

Net weight: 29.5 KgNoise level (1m.): < 70 dB(A)

**Crated dimensions** 485 x 590 x 690 mm Gross weight: 32 Kg.







# **AVAILABLE MODELS**

1301950 Glasswasher P-35 230/50/1

1301951 Glasswasher P-35 220/60/1

1301952 Glasswasher P-35 230/50/1 (R)

1301953 Glasswasher P-35 230/50/1 DD

\* Ask for special versions availability



Polígono Basarte, 1. 20720 Azkoitia, Spain phone +34 943 15 72 36 sales@sammic.com



Project	Date
Item	Qty

Approved